

### Status of Plasticulture Technologies in India

Training on "Protected Agriculture Technology in Asian Countries" January 22 - 29, 2018 (China)



#### Dr. Rajesh Kumar Singh, Ph. D.

**Project Coordinator,** 

All India Coordinated Research Project (Plasticulture Engg.

& Tech), Indian Council of Agricultural Research

Central Institute of Post Harvest Engg. & Tech. Ludhiana,

Punjab (India), Mb: +91 9436731762

Email: rksingh\_ars@yahoo.com, pcapaldh@gmail.com





हर कदम, हर डगर किसानों का हमसफर भारतीय कृषि अनुसंधान परिषद

भाकुअनुप ICAR Agr*isearch* with a Buman touch





Plasticulture is the use of plastics in agriculture, horticulture, water-management, food grains storage and related areas. A variety of plastics materials and end products are deployed in plasticulture applications - for water conservation, irrigation efficiency, crop and environment protection, as well as end product storage and transportation.

### **Why Plasticulture**



- Energy conservation. Require minimum energy in production and conversion to finished products.
- Higher strength / weight ratio, Superior electrical properties.
- Superior thermal insulation properties, Excellent Corrosion resistance
- Superior flexibility, Impermeability to water, gas, etc.
- Resistance to chemicals,Less friction due to smoother surface.

### **Plasticulture Technologies:**

- **Controlled environment agriculture**
- Greenhouses
- Shade net houses
- Low tunnels
- Plant Protection nets
- **Surface cover cultivation**
- Soil Solarisation
- Plastics Mulching
- Packaging

#### Water management

- Lining of canals, ponds & reservoirs with plastics film
- Drip & Sprinkler Irrigation
- ✓ PVC & HDPE pipes for water conveyance
- Sub-surface Drainage
- **Nursery Management**
- ✓ Nursery bags, Pro-trays, Plastic plugs,
- Coco-pits, Hanging baskets, Trays etc



### **Significance of Plasticulture**

- Plasticulture technologies have been proved to enhance productivity and profitability worldwide
- In India Polymer utilization is just 2% as compared to the world average of 8%
- Agricultural output can be increased by Rs 74000 crore through plasticulture

### **Significance of Plasticulture**

- Production improvement(50-60%)
- Water saving (60-70%)
- Fertilizer saving (30-40%)
- Labour saving (7-18%)
- Early fruiting (10-25 days)
- Excellent quality of seedlings
- Enhances quality of produce

### **Status of plastics**

- Plastics demand growing rapidly @ ~10% CAGR
- Present consumption 14 MnTPA.
- India is net importer of PolyEthylene (PE),
- Significant regional diversity in consumption with Western India: 47%, Northern India: 23%, Southern India: 21% and Eastern India: 9%
- Per capita consumption: 9.7 Kgs (USA: 109 kg)

### Most burning issues before Indian Agriculture

- Low productivity ever increasing population, resource poor farmers.
- Improper use of natural resources.
- Uncertain and varying climatic conditions (Spatial as well as temporal)
- Climate change
- Needed diversification hindered due to climate and other natural resources and socio-economics.

### Land holdings

Total operational land holdings: 138.35 million

Avg. size of operational land holding: 1.15 ha

Small & marginal: 85%

Semi-medium: 14.3%

Large: 0.7%

# Average monthly income per agricultural household

Punjab: Rs 18059

- Haryana: Rs 14434
- J&K: Rs 12638
- Bihar: Rs 3558

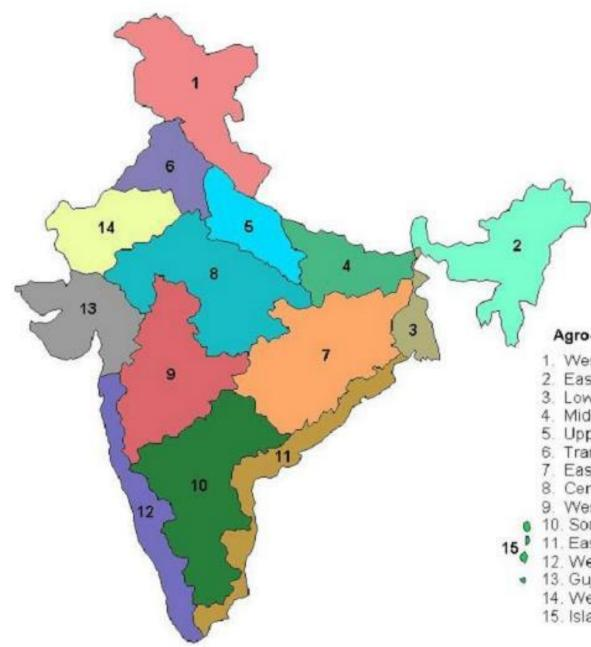
West Bengal: Rs 3980

All India Average: Rs 6426

### **Reasons for low adoption**

- High capital cost
- Lack of technical knowledge
- Lack of awareness about subsidies
- Perception that the system is not economical
- Considered as pollutants in agronomy, mulch laying mechanization and removal from field

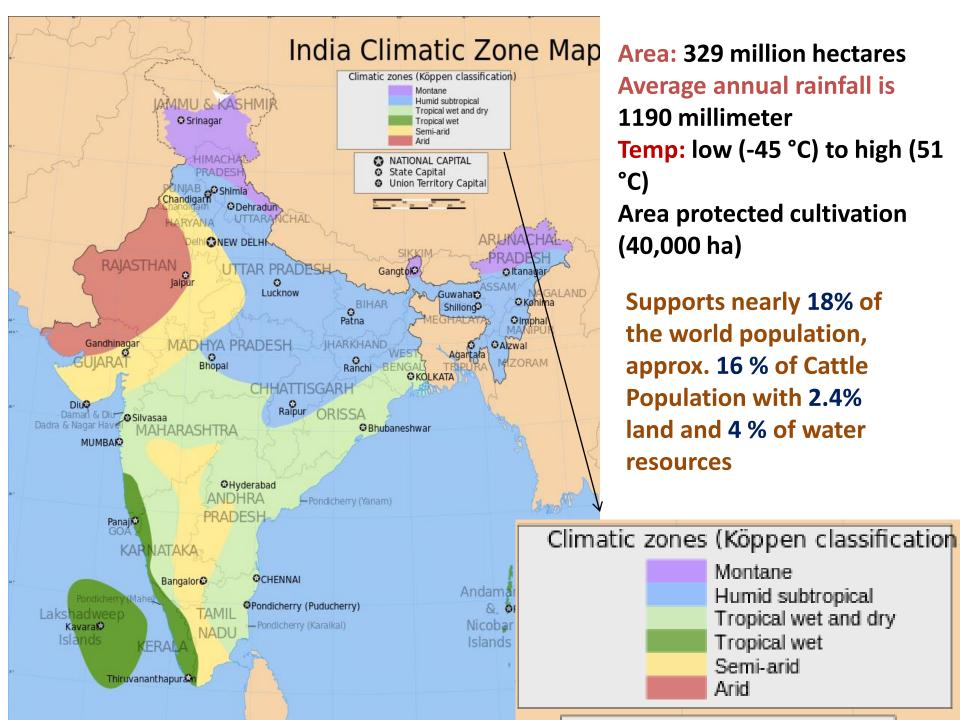
### Agro-climatic zones of India



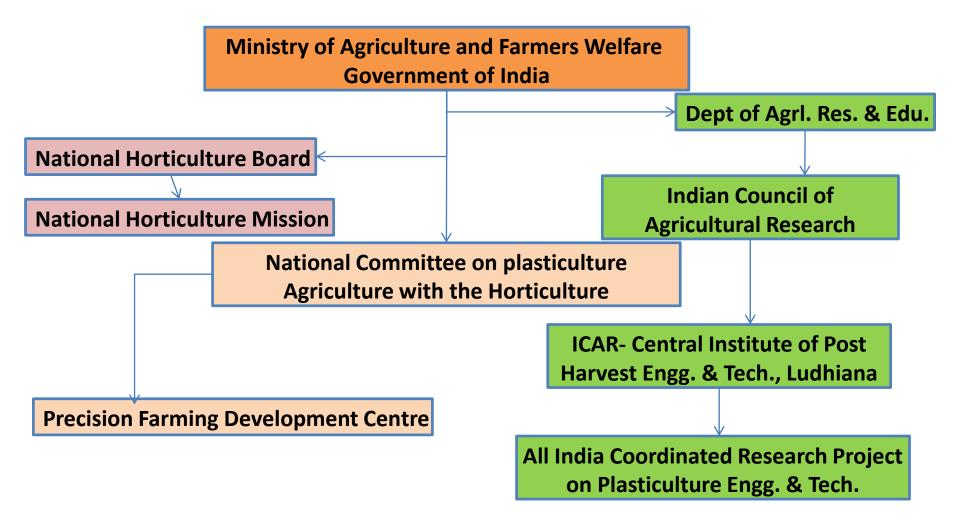
- 86% of land holdings are less than 2 hectares
- India is among the top producers of several crops such as wheat, rice, pulses, sugarcane and cotton.
- It is the highest producer of milk in world
- Second highest producer of fruits and vegetables

#### Agro-Climatic Zone

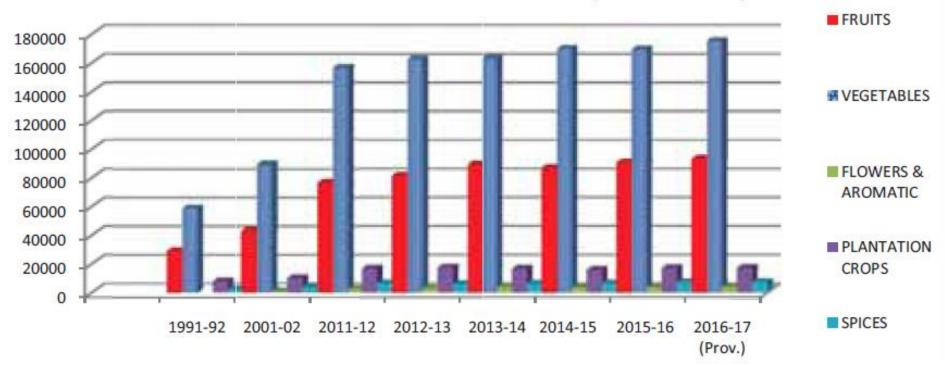
- Western Himalayan
- Eastern Himalavan
- Lower GangeticPlains
- Middle Gangetic Plains
- Upper Gangetic Plains
- Trans Gangetic Plains
- Eastern Plateau & Hills
- Central Plateau & Hills
- Western Plateau & Hills
- 10. Southern Plateau & Hills
- 11. East Coast Plains & Hills
- West Coast Plains & Hills
- 13. Gujarat Plains & Hills
  - 14. Western Dry Region
  - 15. Islands



### Schemes/ policies by Govt. of India to promote protected cultivation in India

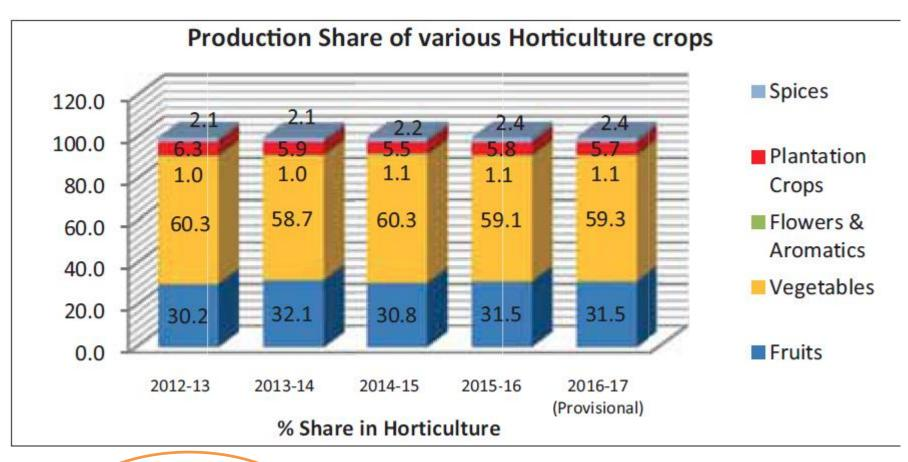


- Over the last decade, the area under horticulture grew by about 3% per annum and annual production increased by 5.4%.
- During 2016-17, the production of horticulture crops was about
  295.2 million tonnes from an area of 24.9 million hectares



Production of various Horticulture Crops over the years

Source: NHB report, 2017



Impact of Govt schemes/polycied and intervention of protected cultivation

The production of vegetables has increased from 58.5 million tonnes to 175 million tonnes since 1991-92 to 2016-17

#### Pattern of Assistance under MIDH for Protected Cultivation

Area Sq	Greenhou	Naturally	aturally Ventilated Greenhouse			Shade net house		
m	se with Fan and Pad System (Rs. /Sq m)	Tubular Structure (Rs. /Sq m)	Wooden Structure (Rs. /Sq m)	Bamboo Structure (Rs. /Sq m)	Tubular Structure (Rs. /Sq m)	Wooden Structure (Rs. /Sq m)	Bamboo Structure (Rs. /Sq m)	
Up to 500	1650	1060						
>500 to	1465	935						
1008								
>1008 to	1420	890	540	450	710	492	360	
2080								
>2080 to	1400	844						
4000								

#### **Financial Assistance on Plasticulture Components**

Scheme Components			Subsidy pattern assistance		
			Govt. of India	State Govt.	Borne by farmer
National	Micro-irrigation	General Farmer	40%	10%	50%
Mission on Micro		Small and Marginal farmer	50%	10%	40%
Irrigation (NMMI)	Technology Demonstration		75%	-	25%
Mission for Integrated Developme nt of Horticulture	TankslinedwithplasticfilmsforIndividual	i.Rs 1.50 lakhs for plain areas ii. Rs 1.80 lakhs for hilly areas (To irrigate 2 ha for plains as well as hilly areas)	50%		
(MIDH)	Plastic Mulching	i. Rs 32000/ha for plain areas ii. Rs36800/ha for hilly areas (upto 2 ha)	50%		
	Plastic Tunnels	i. Rs 60 per sq m in plain areas ii. Rs 75 per sq m in hilly areas	50%		

### How many types of Greenhouses

# Greenhouse Groups

Glasshouse

Polly house

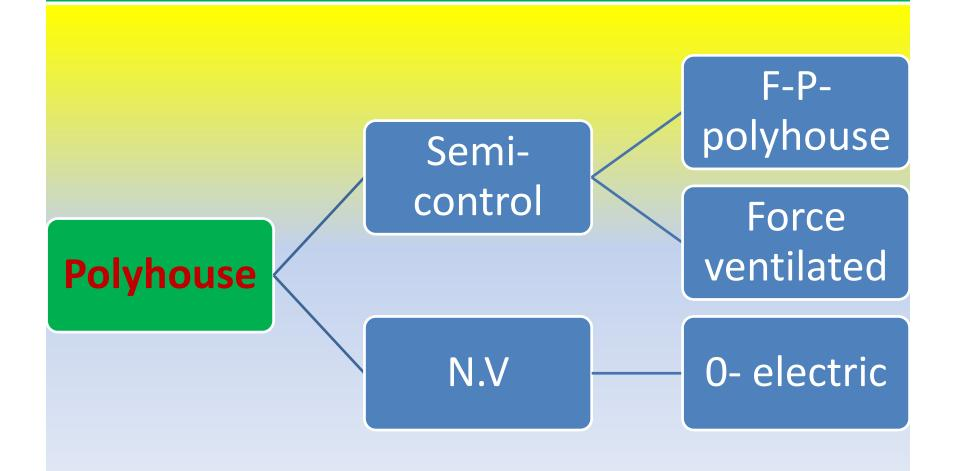
Shadenethouse

I.P. nethouse house

**FRP-**

Tunnels

#### Popular greenhouse structure using for production in India





Dabble door, Span, 4 side and top ventilated naturally/ zero electric energy polyhouse Semi Climate Controlled/ Fain-Pad, malty-span, roof ventilation polyhouse with Full Proof Roof water harvesting System





#### Greenhouse Technology for Tomato (Var. GS-600) Production during year round



#### Greenhouse Technology for Cucumber (Var. Kian) Production during year round



Yield 80- 100q /1000m2 area

Greenhouse Technology for Capsicum (Var. Swarna) Production during year round



Greenhouse Technology for Capsicum (Var. Indra) Production during year round

### Protected cultivation of capsicum and tomato

Capsicum: Poly-house (Ventilation by insect-net) maximum fruit yield per plant (1.4 kg/plant) with Net income of Rs. 17.6 lakh/- per hectare The highest average fruit weight (95 g/fruit) in polyhouse and B:C ratio of 3.62.

Tomato: Poly-house (Ventilation by insect-net) fruit yield (1.7 kg/plant) and the highest average fruit weight (74 g/fruit) and Net income of Rs. 10.2 lakh per ha with B:C ratio of 2.60



#### Water use efficiency of tomato under drip irrigation and mulch

- Evapotranspiration based irrigation scheduling was developed for tomato to be irrigated by drip irrigation. Irrigation requirement of 128.97 mm (43.27 litres per plant) was obtained for the tomato crop by using the FAO CROPWAT software.
- Water Use Efficiency was found out to be 339, 365 and 381 kg/ha-mm in plots with no mulch, bio mulch and black poly mulch, respectively.
- This shows WUE increased by 7.66% and 12.42% with use of bio mulch and black poly mulch, respectively.





# Effect of coloured plastic mulches on tomato crop

- Red plastic mulch better: crop parameters viz., plant height (95.50 cm), no. of branches/plant (20.25), no. of fruits/plant (51.93) and weight of fruits/plant (3.82 kg).
- Yield of the tomato crop (84.8 t/ha) red mulch
- silver mulch (73.63 t/ha).
- Minimum yield of tomato was found in control (52.59 t/ha)



#### **Success stories protected cultivation**

#### Gerbera cultivation: indication of prosperity

This enterprise created confidence into him and he constructed another greenhouse of 4000 m2 area in the year 2012 with investment of Rs. 45 lakh. He got 65% subsidy, 50% from GHM and 15 % from Horticulture Department.

He got net profit about Rs. 5.64 lakh for cultivation of cucumber within four months

#### Polyhouse (2000 sq m)

Сгор	Colored Capsicum		
Sowing time	August 1 <sup>st</sup> week		
Harvesting time	Nov 15 to July 15		
Total expenditure(Rs.)	711000		
Total yield(Kg)	48000		
Selling price(Rs./Kg)	50		
Total income(Rs.)	2400000		
Net profit(Rs.)	1689000		







#### **Protection of CUMIN crop against adverse climate**

# Poly-Tunnel Structure of LDPE plastic film was found the best for cumin crop

- **Early maturity** ( crop duration: 45-50 days compared to 60-75 days for control)
- Minimum insects / pests incidence
- Water saving: 37 % (300 mm/ha as compared to 335 mm/ha in control)
- **Increased yield: 67 %** (1267 kg/ha as compared to 758 kg/ha in control)
- **Better quality** of cumin seeds (1000 seed weight 5.85 g compared to 4.24g in control)
- Highest net profit of 2,28,060 Rs/ha (control: 1,36,440 Rs/ha)





#### Plastic Mulching and micro irrigation

Effect of mulch on water use efficiency and yield of water melon

Maximum crop yield (40.5 t/ha) in case of silver black plastic mulch.

Maximum water use efficiency (163.36 kg/ha-mm).

Practical utility : Water melon cultivation under mulching technology has been proved as a practice for water saving as well as good returns to farming community

Recommendation for farmers of South Saurashtra Agro-climatic Zone: Use silver black plastic mulch (20  $\mu$ ) with drip irrigation for cultivating water melon in summer season





Evolvement of mulching technology for bunch type groundnut crop

**Recommendation:** 

The farmers of South Saurashtra Agro climatic Zone are advised to use silver black plastic mulch (20  $\mu$ m) with drip irrigation and raised bed for water saving and to achieve higher crop production of bunch type groundnut in summer season.





Cultivation of Bt cotton under silver black plastic mulch; Maximum crop yield (4979 kg/ha) was found under silver black plastic mulch with irrigation level of ETc = 0.8. While it was minimum (2693 kg/ha) for no mulch condition

The farmers of South Saurashtra Agro Climatic Zone are advised to use silver black plastic mulch (20  $\mu$ m) with irrigation level of ETc = 0.8 under drip irrigation for the cultivation of Bt cotton to increase crop yield (42 %) as compare to no mulch.



#### **Quonset shape GI frame Polyhouse**

Sizes	100 m <sup>2</sup> (Naturally ventilated)	
Cost	Rs 400-500 per m <sup>2</sup> (in Uttarakhand) Rs 600-700 per m <sup>2</sup> (in Srinagar – snow bound area)	
Cultivation	Off-season vegetables, nursery, strawberry	
Income	Rs 1,20,000 per year or more	





### Agribusiness as vegetable grower/ nursery grower

Modified low cost Net House for vegetable cultivation in hot climate (Punjab)

Sizes	500 m <sup>2</sup>
Cost	R 1,80,000 per unit
Cultivati on	Round the year cultivation of vegetables
Income	R 50,000 to 70,000 annually (as per farmers evaluation)






## Technology for sunburn reduction in pomegranate fruits in hot and arid region

- Black net + fogger was found the best to reduce sunburn with almost nil burn.
- Black shade net (50%) 1-2%
  fruits were affected by sun burn compared to control where 40-45 % fruits affected by sunburn










#### Fruit colour affected by different treatments application



Fruit juice colour affected by different treatments application

## Development and evaluation of polyhouse covered fish polytank for fish rearing for high hills





Polytanks were 9.8 m × 3.0 m top, 7.4 m × 0.6 m bottom, 1.2 m depth, 1:1 slope with capacity of side approximately 20 m<sup>3</sup>. Four of the polytanks were covered with dome shaped galvanized iron (GI) pipe polyhouse. The dimensions of the polyhouse were 11.0 m length, 4.2 m width and 1.0 m span with central height of 3.0 m. The size of the each polyhouse was 46.2 m<sup>2</sup>. There was one ventilator of size 1.0 m × 0.8 m, one door of size 1.8 m × 1.05 m and there was wide opening in the two longitudinal sides fitted with insect proof net. The fish seeding in all the six polytanks was done on 6<sup>th</sup> August 2016. monthy average water temperature and microclimate study has been carried out during winter season and found that water temperature was 2.5-4 °C

## **Indian Irrigation Sector: Overview**

#### 



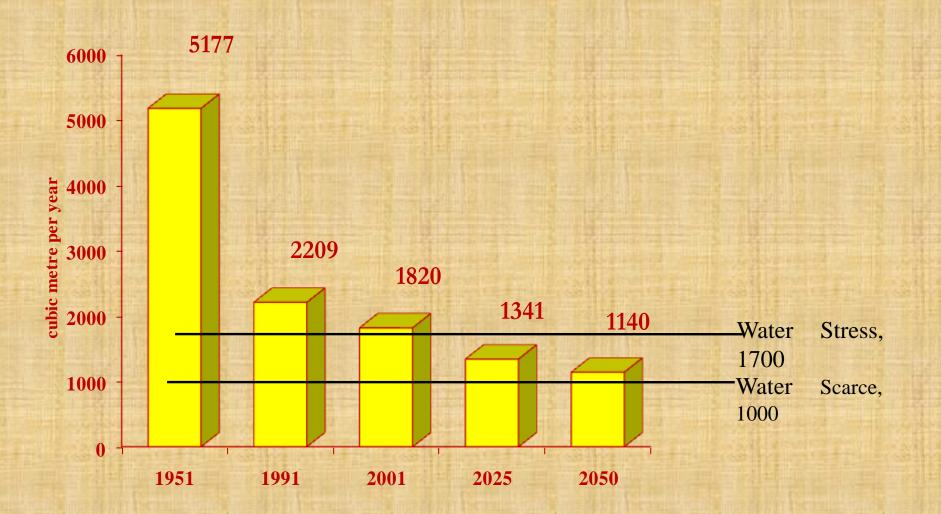


#### 



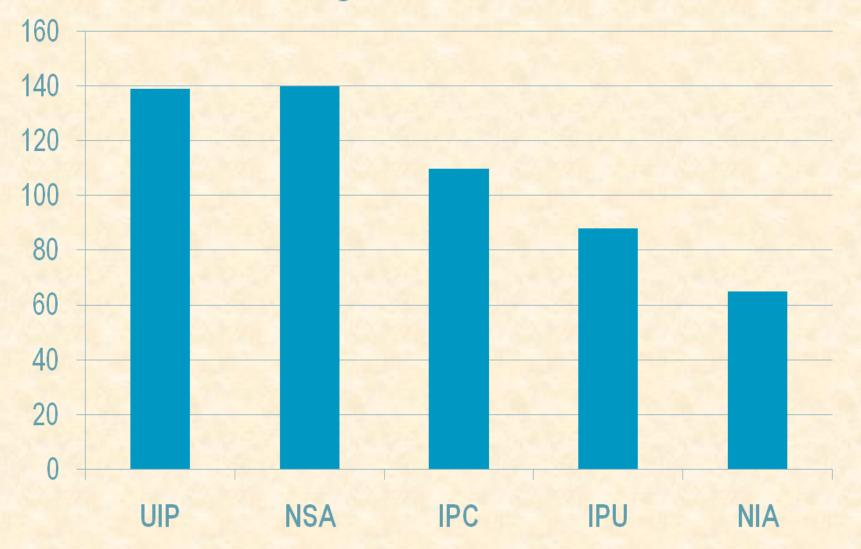


## **Indian Water Resources**



## **Irrigation Scenario - India**

**Irrigation Scenario** 



## Water productivity

- Average: 0.37 kg / m<sup>3</sup>
- Net Irrigated area: 88 million ha
- Micro irrigation: 7.8 million ha
- Potential for micro irrigation: 69.5 million ha
- Water availability vs water management
- Multiple use of water

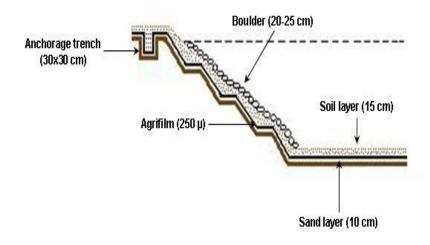
All India Coordinated Project on Plasticulture Engineering and Technology





#### **LDPE lined Water harvesting structures**





#### **Use of harvested water**









Increase in yield and water savings in drip irrigation as compared to surface irrigation				
S.No.	Crop	Increase in yield (%)	Water Saving (%)	
1	Pomegranate	20-40	50-60	
2	Potato	20-30	40-50	
3	Sugarcane	50-60	30-50	
4	Tomato	<b>25-50</b>	40-60	
5	Cauliflower	60-80	30-40	
6	Brinjal	20-30	40-60	
7	Cabbage	30-40	50-60	
8	Okra	25-40	20-30	
9	Chilli	10-40	<b>60-70</b>	
10	<b>Bottle Gourd</b>	20-40	40-50	
11	French Bean	55-65	30-40	





# Farmers first

## Conserve more grow more Thank you all



